75

reviewed 1/24/18

1/10/2018

Worklist: 2120

LAB CASE	<u>ITEM</u>	TASK ID	DESCRIPTION
M2017-4452	1	104698	AM 27 Blood THC Quant by LC
M2017-4509	1	104700	AM 27 Blood THC Quant by LC
P2017-2635	1	104695	AM 27 Blood THC Quant by LC



Quantitation of THC and Metabolites in Blood by LC-MS/MS

Extraction Date: 01/04/18

Analyst: Tamara Salazar

Plate lot#: 0499102

Plate Expiration: 01/29/18

Mobile phase A: 0.1% Formic Acid in LCMS Water

Mobile phase B: 0.1% Formic acid in Acetonitrile

MTBE

LCMS Methanol

Hexane

Blank Blood Lot: 361331-3

Column: UCT Selectra DA 100 x 2.1mm 3um

LCMS-QQQ ID: 59740

Pre-Analytic:

- 1. Check levels of mobile phases and needle wash refill as needed. Ensure waste is not full.
- ☑ 2. Ensure correct column is installed and begin mobile phase flow allow to equilibrate ~ 30 minutes.
- ☑ 3. Create worklist:

Analytic:

- 1. Remove standards, plate, controls, and samples from cold storage. Allow to reach room temperature.
- 2. Pipette 1000μL blood (calibrated pipette) Pipette ID: #27 in wells of analytical (standards) plate.
- 3. Place on shaking incubator at ambient temp., 900rpm for 15 minutes. Shaker ID: 067105
- 4. Pipette 500μL 0.1% formic acid in water in wells of analytical plate.
- ☑ 5. Place on shaking incubator at ambient temp., 900rpm for 15 minutes.
- Transfer 800μL of blood+acid mixture to corresponding wells of SLE+ plate.
- 7. Apply positive pressure for approx. 10-15 seconds (or until no liquid remains on top of sorbent). (Load at 85-100 PSI- Selector to the right) Manifold ID: 067104
- 8. Wait 5 minutes.
- 9. Add 2.25mL MTBE. (Add in 3 increments of 750uL)
- 10. Wait 5 minutes.
- Apply positive pressure for approx. 15 seconds. (10-15 PSI- Selector to the left).
- 12. Add 2.25mL Hexane. (Add in 3 increments of 750uL)
- ☑ 13. Wait 5 minutes.
- ✓ 14. Apply positive pressure for approx. 15 seconds. (10-15 PSI- Selector to the left).
- 15. Remove plate containing eluate. Place on SPE Dry and evaporate to dryness at approx. 35°C. SPE Dry ID: 067103
- 16. Reconstitute in 100μL 100% MeOH and heat seal plate with foil. Place in autosampler and run worklist.

Post-Analytic C:\MassHunler\Data\2018\THC Quant\010418 TS and SP THC Quant

1. Create batch and process data.

Worklist path:

Batch Name: 010418 THC Quant TS. batch bin

- □ 3. Did all QCs pass for each analyte? Y/N Enter QCs into control charting?
- 1 4. Central File Packet to include: LIMS Worklist, Method Checklist, Calibration and Control Reports

COMMENTS: Analysis was performed with Sarah Pickle acting as the primary technician. I pipethed and transferred my own case samples. I witnessed, reviewed, and approved of all work performed during the extendion. - TS

performed by Sarah Pickle.
Witnessed by Tumara Salazar

C

Toxicology AM method 27 panel 1 external prep information

Working Solution 1 ug/ml in MeOH C-THC, THC-OH, THC

Prepared: 01/04/18 Stock Solution 1mg/ml 10 ul THC, 100ug/ml 100ul THC-OH, C-THC in 9790 ul MeOH (Fisher Lot # 172516)

Expires: 06/30/18 By:SP

Drug C-THC THC-OH

FE05311303 FE04231406

4/30/2019

THC-OH: Lot #: FE01121503
THC: Lot # FE04231406

Expiration: 04/30/2019 Expiration: 04/30/2019

덙

Expiration 6/30/2018

H AM 27 control 100 ul working solution lot (WS010418) in 9900ul blood (Hemostat Lot# 361331-3) FE01121503 1/31/2020

Expires: 06/30/18

By: SP

Prepared: 01/04/18

reviewed 2/7/18

Idaho State Police Forensic Services Toxicology Discipline

Request for Departure from an Analytical Method

<u>Date of Request</u> 01/10/2017

Forensic Scientist Tamara Salazar

Analytical Method

Toxicology AM #27: Quantitative Analysis of THC and Metabolites in Blood by LCMS-QQQ

Request

I am formally requesting a deviation to report the results from this run qualitatively due to the external control concentrations of THC and metabolites being slightly above the 10ng/mL limit. A new control with new standards will be made for the next run.

Discipline Leader Review	 	
☐ Departure approved		
Comments:		
Departure Not Approved		
Comments:		

Date: 01/10/18

alera Strum

Celena Shrum

Toxicology Discipline Lead



Printed at: 8:40 AM on: 1/24/2018

ISP FORENSICS - Pocatello Instrument # 59740 Cannabinoids Analysis Report

Batch Data Path C:\MassHunter\Data\2018\THC Quant\010418 TS and SP THC Quant\QuantResults\010418 THC Quant TS.bat

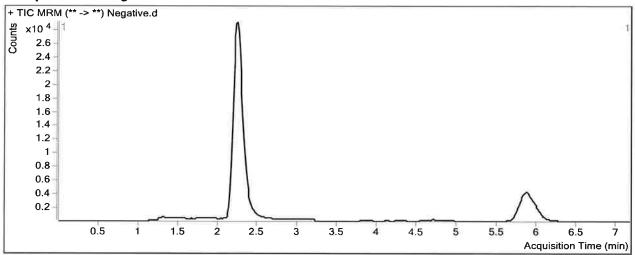
Analysis Time1/24/2018 8:37 AMAnalyst NameISPUserReport Time1/24/2018 8:40 AMReporter NameISPUserLast Calib Update1/24/2018 8:37 AMBatch StateProcessed

Analysis Info

Daniella.

Acq Time2018-01-04 18:08Data FileNegative.dSample TypeSampleSample NameNegativeDilution1Acq MethodTHC Quant 051517 workingmm.mPositionP1-A6Sample Info

Inj Vol -1 Comment Hemostat 361331-3



Results						
Compound	ISTD Compound	RT	Response	ISTD Resp	Resp Ratio	Final Conc
THC-OH	THC-OH-D3	2.078	524	192983	0.0027	0.7868
THC-COOH	THC-COOH-D9	2.312	2758	50254	0.0549	1.7830

Batch Data Path C:\MassHunter\Data\2018\THC Quant\010418 TS and SP THC Quant\QuantResults\010418 THC Quant TS.bat

Analysis Time1/24/2018 8:37 AMAnalyst NameISPUserReport Time1/24/2018 8:40 AMReporter NameISPUserLast Calib Update1/24/2018 8:37 AMBatch StateProcessed

Analysis Info

 Acq Time
 2018-01-04 20:54
 Data File
 External Control.d

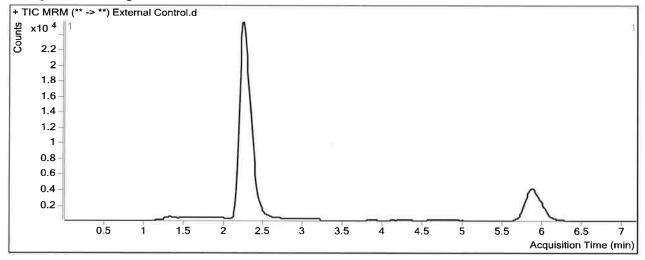
 Sample Type
 Sample
 Sample Name
 External Control

 Dilution
 1
 Acq Method
 THC Quant 051517 workingmm.m

Position P1-B6 Sample Info

Inj Vol -1 **Comment** Hemostat 361331-3 + WS 010418

Sample Chromatogram



Results						
Compound	ISTD Compound	RT	Response	ISTD Resp	Resp Ratio	Final Conc
THC-OH	THC-OH-D3	2.252	13994	155357	0.0901	9.9179
THC-COOH	THC-COOH-D9	2.339	23103	41413	0.5579	27.8318
THC	THC-D3	5.879	7142	47241	0.1512	13.8873

* Concentrations above long/ml limit. Results reported qualitatively.



Printed at: 8:40 AM on: 1/24/2018

ISP FORENSICS - Pocatello Instrument # 59740 Cannabinoids Analysis Report

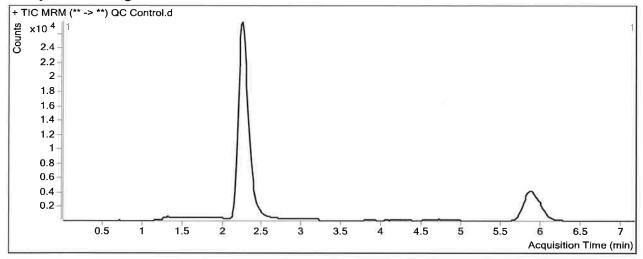
Batch Data Path C:\MassHunter\Data\2018\THC Quant\010418 TS and SP THC Quant\QuantResults\010418 THC Quant TS.bati

Analysis Time1/24/2018 8:37 AMAnalyst NameISPUserReport Time1/24/2018 8:40 AMReporter NameISPUserLast Calib Update1/24/2018 8:37 AMBatch StateProcessed

Analysis Info

Acq Time2018-01-04 17:44Data FileQC Control.dSample TypeQCSample NameQC ControlDilution1Acq MethodTHC Quant 051517 workingmm.mPositionP1-H5Sample Info

Inj Vol -1 Sample Int



Results						
Compound	ISTD Compound	RT	Response	ISTD Resp	Resp Ratio	Final Conc
THC-OH	THC-OH-D3	2.252	16438	171091	0.0961	10.4068
THC-COOH	THC-COOH-D9	2.339	9352	43241	0.2163	10.1421
THC	THC-D3	5.919	5588	50766	0.1101	10.0735

ISP Forensics Calibration Curve Report

Batch Data Path

C:\MassHunter\Data\2018\THC Quant\010418 TS and SP THC Quant\QuantResults\010418

THC Quant TS.batch.bin

Last Calib Update

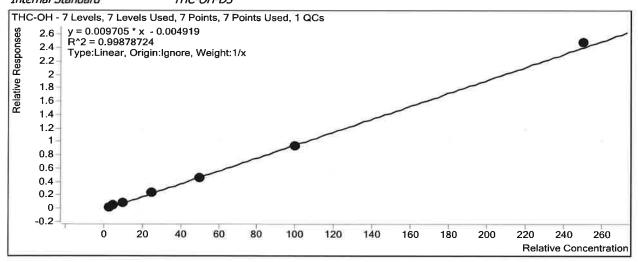
1/24/2018 8:37 AM

Analyst Name

ISP TOX

Target Compound
Internal Standard

THC-OH THC-OH-D3



Sample	Level	Enabled	Exp Conc	Final Conc	Accuracy
Cal 1	1	\square	3	3.1	102.8
Cal 2	2	\square	5	5.5	110.4
Cal 3	3	\square	10	9.4	93.5
QC Control	3	☑	10	10.4	104.1
Cal 4	4	☑	25	24.7	98.6
Cal 5	5		50	47.9	95.8
Cal 6	6	☑	100	96.5	96.5
Cal 7	7	☑	250	256.0	102.4

istdnew1.xlsx Page 1 of 3

15

ISP Forensics Calibration Curve Report

Batch Data Path

C:\MassHunter\Data\2018\THC Quant\010418 TS and SP THC Quant\QuantResults\010418

THC Quant TS.batch.bin

Last Calib Update

1/24/2018 8:37 AM

Analyst Name

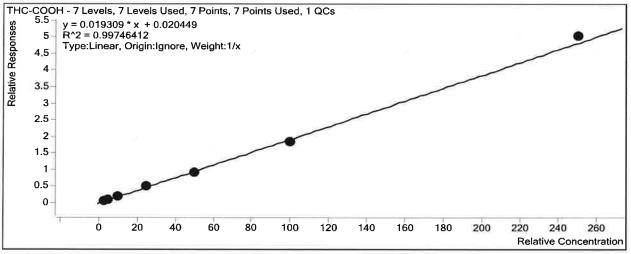
ISP TOX

Target Compound

THC-COOH

Internal Standard

THC-COOH-D9



Sample	Level	Enabled	Exp Conc	Final Conc	Accuracy
Cal 1	1	☑	3	3.3	108.7
Cal 2	2	Ø	5	5.1	101.9
Cal 3	3		10	9.9	98.7
QC Control	3	Ø	10	10.1	101.4
Cal 4	4	☑	25	24.9	99.7
Cal 5	5	Ø	50	46.6	93.3
Cal 6	6	\square	100	94.0	94.0
Cal 7	7	\square	250	259.2	103.7

ISP Forensics Calibration Curve Report



Batch Data Path

C:\MassHunter\Data\2018\THC Quant\010418 TS and SP THC Quant\QuantResults\010418

THC Quant TS.batch.bin

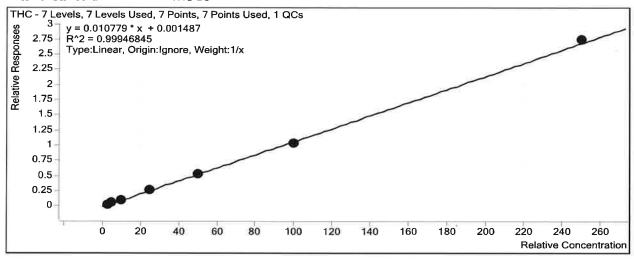
Last Calib Update

1/24/2018 8:37 AM

Analyst Name

ISP TOX

Target Compound THC
Internal Standard THC-D3



Sample	Level	Enabled	Exp Conc	Final Conc	Accuracy
Cal 1	1	Ø	3	3.1	102.4
Cal 2	2	Ø	5	5.1	102.6
Cal 3	3	$\overline{\mathbf{Z}}$	10	9.8	97.9
QC Control	3	☑	10	10.1	100.7
Cal 4	4	\square	25	25.0	99.9
Cal 5	5		50	49.5	99.1
Cal 6	6	\square	100	96.5	96.5
Cal 7	7	☑	250	254.0	101.6

istdnew1.xlsx Page 3 of 3



Batch Data Path C:\MassHunter\Data\2018\THC Quant\010418 TS and SP THC Quant\QuantResults\010418 THC Quant TS.bati

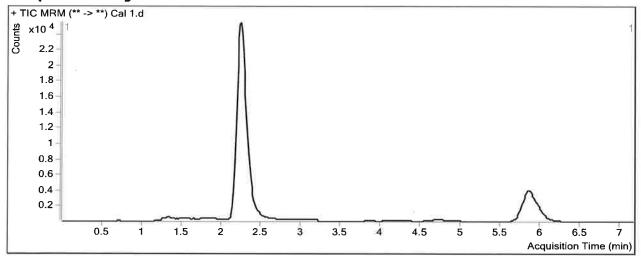
Analysis Time1/24/2018 8:37 AMAnalyst NameISPUserReport Time1/24/2018 8:39 AMReporter NameISPUserLast Calib Update1/24/2018 8:37 AMBatch StateProcessed

Analysis Info

Acq Time2018-01-04 16:10Data FileCal 1.dSample TypeCalibrationSample NameCal 1

Dilution 1 **Acq Method** THC Quant 051517 workingmm.m

Position P1-A5 Sample Info Inj Vol -1 Comment



Results						
Compound	ISTD Compound	RT	Response	ISTD Resp	Resp Ratio	Final Conc
THC-OH	THC-OH-D3	2.252	4228	169123	0.0250	3.0825
THC-COOH	THC-COOH-D9	2.339	3374	40435	0.0834	3.2624
THC	THC-D3	5.879	1751	50595	0.0346	3.0725



Batch Data Path C:\MassHunter\Data\2018\THC Quant\010418 TS and SP THC Quant\QuantResults\010418 THC Quant TS.bati

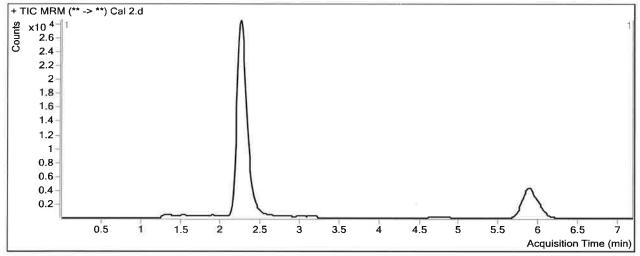
Analysis Time1/24/2018 8:37 AMAnalyst NameISPUserReport Time1/24/2018 8:39 AMReporter NameISPUserLast Calib Update1/24/2018 8:37 AMBatch StateProcessed

Analysis Info

Poculto

Acq Time2018-01-04 16:21Data FileCal 2.dSample TypeCalibrationSample NameCal 2Dilution1Acq MethodTHC Quant 051517 workingmm.m

Position P1-B5 Sample Info Inj Vol -1 Comment



Results						
Compound	ISTD Compound	RT	Response	ISTD Resp	Resp Ratio	Final Conc
THC-OH	THC-OH-D3	2.252	8678	178442	0.0486	5.5181
THC-COOH	THC-COOH-D9	2.352	5463	45975	0.1188	5.0947
THC	THC-D3	5.905	3145	55355	0.0568	5.1323



Batch Data Path C:\MassHunter\Data\2018\THC Quant\010418 TS and SP THC Quant\QuantResults\010418 THC Quant TS.bati

Analysis Time1/24/2018 8:37 AMAnalyst NameISPUserReport Time1/24/2018 8:39 AMReporter NameISPUserLast Calib Update1/24/2018 8:37 AMBatch StateProcessed

Analysis Info

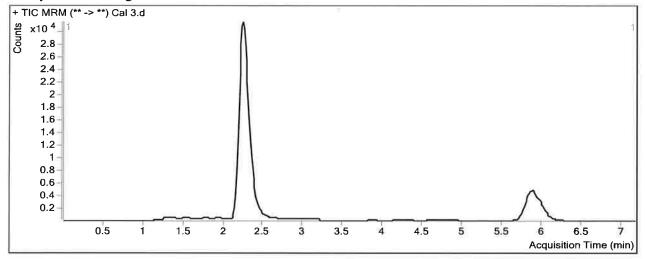
Deculte

Acq Time2018-01-04 16:33Data FileCal 3.dSample TypeCalibrationSample NameCal 3

 Dilution
 1
 Acq Method
 THC Quant 051517 workingmm.m

 Position
 P1-C5
 Sample Info

Inj Vol -1 Comment



Results						
Compound	ISTD Compound	RT	Response	ISTD Resp	Resp Ratio	Final Conc
THC-OH	THC-OH-D3	2.252	16926	197158	0.0858	9.3528
THC-COOH	THC-COOH-D9	2.352	10181	48225	0.2111	9.8745
THC	THC-D3	5.905	6166	57625	0.1070	9.7890



Printed at: 8:40 AM on: 1/24/2018

ISP FORENSICS - Pocatello Instrument # 59740 Cannabinoids Analysis Report

Batch Data Path C:\MassHunter\Data\2018\THC Quant\010418 TS and SP THC Quant\QuantResults\010418 THC Quant TS.bat

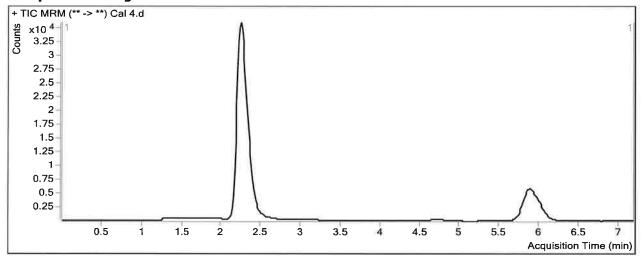
Analysis Time1/24/2018 8:37 AMAnalyst NameISPUserReport Time1/24/2018 8:40 AMReporter NameISPUserLast Calib Update1/24/2018 8:37 AMBatch StateProcessed

Analysis Info

Acq Time2018-01-04 16:45Data FileCal 4.dSample TypeCalibrationSample NameCal 4Dilution1Acq MethodTHC Quit

Dilution1Acq MethodTHC Quant 051517 workingmm.mPositionP1-D5Sample Info

Position P1-D5 Sample In Inj Vol -1 Comment



Results						
Compound	ISTD Compound	RT	Response	ISTD Resp	Resp Ratio	Final Conc
THC-OH	THC-OH-D3	2.252	45441	193841	0.2344	24.6624
THC-COOH	THC-COOH-D9	2.352	23832	47520	0.5015	24.9140
THC	THC-D3	5.892	15908	58792	0.2706	24.9638

Batch Data Path C:\MassHunter\Data\2018\THC Quant\010418 TS and SP THC Quant\QuantResults\010418 THC Quant TS.bat

Analysis Time 1/24/2018 8:37 AM Analyst Name ISPUser **Report Time** 1/24/2018 8:40 AM **Last Calib Update** 1/24/2018 8:37 AM

-1

Reporter Name ISPUser **Batch State** Processed

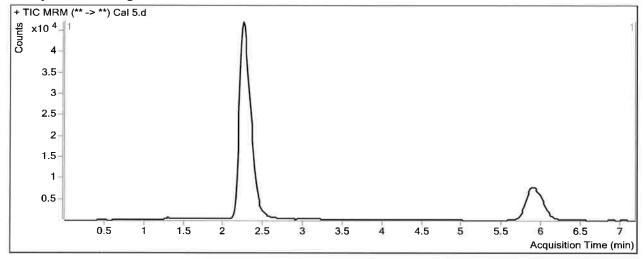
Analysis Info

Inj Vol

Doculto

Acq Time 2018-01-04 16:57 **Data File** Cal 5.d **Sample Type** Calibration **Sample Name** Cal 5 **Dilution Acq Method Position** P1-E5

THC Quant 051517 workingmm.m Sample Info Comment



Kesults						
Compound	ISTD Compound	RT	Response	ISTD Resp	Resp Ratio	Final Conc
THC-OH	THC-OH-D3	2.252	98109	213291	0.4600	47.9037
THC-COOH	THC-COOH-D9	2.352	47638	51735	0.9208	46.6278
THC	THC-D3	5.905	33661	62860	0.5355	49.5404



Batch Data Path C:\MassHunter\Data\2018\THC Quant\010418 TS and SP THC Quant\Quant\Quant\Results\010418 THC Quant TS.bat

Analysis Time1/24/2018 8:37 AMAnalyst NameISPUserReport Time1/24/2018 8:40 AMReporter NameISPUserLast Calib Update1/24/2018 8:37 AMBatch StateProcessed

Analysis Info

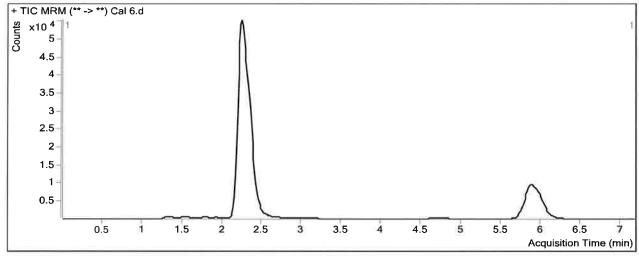
Inj Vol

Doculto

Acq Time2018-01-04 17:09Data FileCal 6.dSample TypeCalibrationSample NameCal 6Dilution1Acq MethodTHC Quant 051517 workingmm.mPositionP1-F5Sample Info

Sample Chromatogram

-1



Comment

Kesuits						
Compound	ISTD Compound	RT	Response	ISTD Resp	Resp Ratio	Final Conc
THC-OH	THC-OH-D3	2.252	173388	186086	0.9318	96.5175
THC-COOH	THC-COOH-D9	2.339	81964	44643	1.8360	94.0229
THC	THC-D3	5.905	55608	53374	1.0419	96.5175



Batch Data Path

C:\MassHunter\Data\2018\THC Quant\010418 TS and SP THC Quant\QuantResults\010418 THC Quant TS.bat

Analysis Time

1/24/2018 8:37 AM

Analyst Name **ISPUser**

Report Time Last Calib Update 1/24/2018 8:40 AM

Reporter Name ISPUser **Batch State**

1/24/2018 8:37 AM

Processed

Analysis Info

Acq Time Sample Type Dilution

Position

Inj Vol

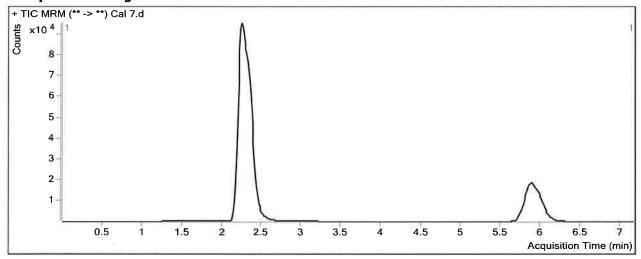
2018-01-04 17:21 Calibration P1-G5

-1

Data File Sample Name **Acq Method**

Cal 7.d Cal 7 THC Quant 051517 workingmm.m

Sample Info Comment



Results						
Compound	ISTD Compound	RT	Response	ISTD Resp	Resp Ratio	Final Conc
THC-OH	THC-OH-D3	2.252	433006	174659	2.4791	255.9630
THC-COOH	THC-COOH-D9	2.339	203305	40455	5.0255	259.2037
THC	THC-D3	5.892	139701	51001	2.7392	253.9844